							FORM	
		Te Kaunihera-ā-Rohe o Ngāmo New Plymout	h 🖉	Щ,			ation for	r a sewer connection
	6	District Counc	il				4, NPDC Bylaw :	2008
		ccompanied by a completed ap with the assistance of the sewel			umbers on this			· ·
1.		olicant details		onon guidoi ri				
	1a.	I am the	Property ow As stated on th application cov form. Proceed	ne /er page	Lessee Provide	details below	the ov	t authorised by wner/lessee e details below
	1b.	Full name	First name(s)			Surname		
	1c.	Postal address (include postcode and rural delivery details)						
	1d.	Contact details	Dhana		Mahila			
	1e.	Email address	Phone		Mobile			
2.	Apr	olication details						
2.								
	2a.	Type of application required	Connection Complete all se	ections	Discon Complet	nection (perma e sections 2 and 8	inent) 5 only	
	2b.	Date connection/ disconnection is required by		n as possible O Date to be advised				
		required by	No later that	n (date)				
	Plea	se note that an application	n which has not be	en actionec	within six r	months of the c	late of applic	cation will lapse.
3.	Con	nection details						
	За.	Number of connections required						
	3b.	Size of requested connections						
	3c.	Number of additional lots						
	3d.	Required depth of sewer						
	3e.	Will this be a common drain?	O Yes		🔵 No			
	3f.	Is the property already supplied with a sewerage connection?	Yes - specify connection(s	y size of exi s), if known	sting			mm
		sewerage connection.	No If no, was th	e property p	previously c	onnected to th	e Council se	wer main?
			Yes	N	0			
								Please turn over
Date re						Document #		
Time re			Property ID				SS	/

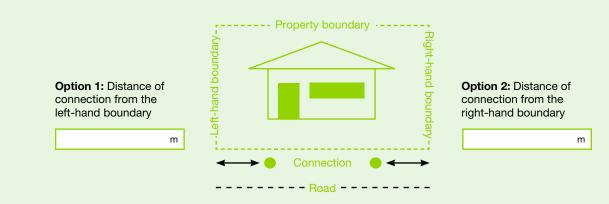
© New Plymouth District Council 2022

APP-CAG-013-F, Mar 22, V5, Page 1 of 2

\$

4. Diagram for location of sewer connection

- Use this diagram to indicate your preferred location for sewer connection.
- You can use the left-hand property boundary or the right-hand property boundary as a point of reference.
- Write the distance of the proposed location from the boundary in the corresponding box.



5. Privacy statement

The Privacy Act 2020 applies to the personal information provided in this application. For the purposes of this application the Council may disclose that personal information to another party. If you want to have access to, or request correction of, that personal information, please contact the Council.

6. Applicant's declaration

I confirm that the information contained in this application is true and correct and that I have read, understood and agree to such terms and conditions applying to this application, including the disclosure of my personal information. I have also attached all additional documentation as required and detailed in this application form.

Signature of applicant

Date

OFFICE USE ONLY

Yes	
Yes	
Yes	
Yes	
Yes	



New Plymouth District Council

GUIDE Application for a sewer

connection/disconnection

Part 14, NPDC Bylaw 2008 (as amended and readopted, September 2014)

Explanations in this guide are intended to assist you to complete the sewer connection/disconnection form. Numbers on the form relate to the explanatory notes in this guide.

Ways to dispose of wastewater or sewer

Domestic sewerage is liquid waste or wastewater from toilets, washing machines, etc.

Wastewater needs to be treated to prevent water pollution.

There are two ways to dispose of your domestic wastewater - via a sewer main or by using an on-site wastewater disposal, e.g. septic tank.

Option 1: Sewer main

The sewer main is a pipe system that brings domestic wastewater to the district's treatment facility and is owned by the Council.

If you wish to connect to the Council's sewer system and your property is within the sewer service area, you will need to submit an application for sewer connection.

An application fee will apply for each lot, up to a maximum of five lots.

When can you connect to the Council sewer main?

Option 2: On-site wastewater disposal system

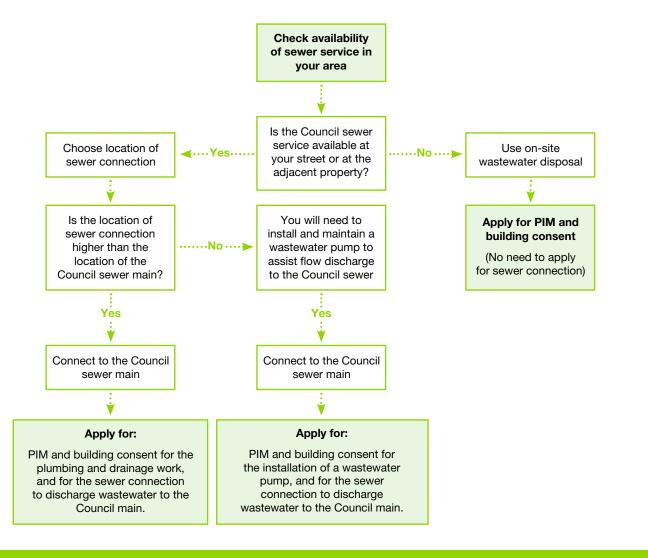
An on-site wastewater disposal system, e.g. septic tank, is a storage where solid matter or wastewater is disintegrated by bacteria.

If your premises is not situated within a current drainage district, this is another alternative.

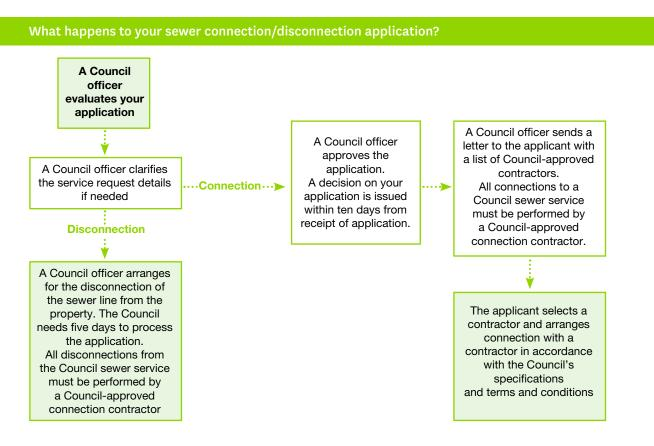
Every three years, you will be required to submit to the Council a certificate issued by a suitably qualified professional, e.g. a registered engineer, confirming that the septic tank is in good working condition.

Do you want to check if your property is within the Council's sewer service area?

Visit or contact the Council. If the application relates to a building consent application, this information, including the location of Council services, is provided on your project information memorandum (PIM).



Binding interpretation of the Acts, regulations and bylaws can only be issued by the courts. Indications and guidelines issued by the Council are provided with the intention of helping people to understand the legislation. They are however offered on a 'no liability' basis and in any particular case those concerned should consult their own legal adviser.



Lapsing of approved application: an approved application which has not been actioned within six months of the date of application will be lapsed. Re-application will be required.

Guidance notes to assist with completing your sewer connection/disconnection form

For sewer connection applications: Complete all sections. For sewer disconnection applications: Complete sections 1, 2 and 5.

1. Applicant details

1a. I am the

Indicate whether you are the property owner, lessee or the agent of the owner of lessee.

Property owner

Select this option if you are the property owner as stated on the certificate of title.

Your details will have been provided on the application cover page form and you do not need to repeat them. Proceed to 1e.

Lessee

Select this option if you have a lease agreement with the registered owner of the property and the agreement is still in force.

Write your name and contact details.

2. Application details

2a. Type of application required

Tick the circle that corresponds to the service that you are applying for.

Connection

Select this item if you intend to have your property connected to the Council sewer pipe system.

Disconnection (permanent)

Select this item if your building is connected to the Council's sewer main and the building needs to be demolished or removed.

Agent

Select this option if you are submitting this application as the authorised representative of the property owner or lessee.

Write your name and contact details.

Removal or demolition work

No demolition work may start until disconnection from the sewer service is completed.

2b. Date connection/disconnection is required by

- Tick the circle that corresponds to when you want your sewer service connected or disconnected.
- If you need the service completed on a specific date, tick 'no later than' and write your preferred date in the space provided.

Make sure that the house is vacated by the date of disconnection.

If the structure is still occupied when a Council officer arrives on your property, the sewer service will not be disconnected and subsequent visits will be charged accordingly.

